Intercom Entry System



GSM-DE3100 For Single Unit



FEATURES

- Works with magnetic locks, electric door strike locks, and gate opener systems.
- · Works anywhere there is wireless cellphone service.
- System is programmable by SMS messaging with automatic system confirmation.
- System auto-disconnects after 55 seconds of talking time (default) to save minutes.
- No Roaming fee on GSM calls instead of land lines being charged for long distance.
- 4 Band GSM Wireless Module of 850/900/1800/1900 MHZ, Made in Germany by Cinterion
- Up to 3 administrators, 100 users, and unlimited visitors:

Administrators - 3 Maximum (1 Power Admin + 2 Admins)

- Only Admin can program up to 100 users that can unlock the system.
- · Only Power Admin can program via SMS.
- The system can be programmed and controlled via phone dial in or via SMS by Power Admin.
- · Receive calls from visitors and unlock the system from anywhere in the world by entering one digit.
- · Remote unlock and lock from Admin's telephone for movers, meter-readers or for Entrance during business hours.
- · Can also dial into the system and enter Sound Monitoring Mode for listening outside gate.*

Users - 100 Maximum *(The system can recognize caller ID)

- · Authorized users can unlock the door by calling the system.
- Phone numbers unrecognized by the system caller ID are ignored.
- · When users call in to unlock door, phone is disconnected before being answered to save GSM minutes.

Visitors - Unlimited

- Simple one-button push on system makes call to manager.
- After entrance is granted admin then dials star * (default) on dial pad and door is temporarily unlocked for 8 seconds (default)
- · If call is ignored by Admin, the door is not unlocked.
- 12V DC or AC, 24V DC or AC
- IP65 Rating




Intercom Entry System

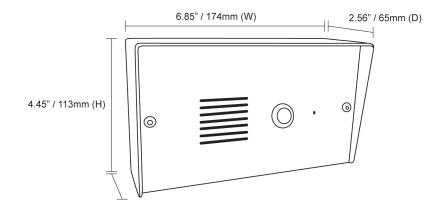
SPECIFICATIONS

Model	GSM-DE3100
Operating Voltage	12V DC or AC, 24V DC or AC
Operating Current	Under 12V DC: 55mA Standby, ירי 250mA max
GSM Frequency	GSM 850/900/1800/1900 Wireless Module Made in Germany by Cinterion
IP Rating	IP65
Humidity	Less than 80% RH
Operating Temperature	-4°F ~ 122°F / -20°C ~ 50°C
Faceplate Dimension (L x W x H)	6.69" x 3.94" / 170mm x 100mm
Module Housing Dimension (L x W x H)	6.85" x 4.44" x 2.56" / 174mm x 113mm x 65mm
Antenna Dimension (DIA-base x H)	1.14" x 0.7" / 29 x 17 mm Lead Length: Approx. 9.84ft / 3m

^{*}Specifications and appearance are subject to change without notice



DIMENSIONS

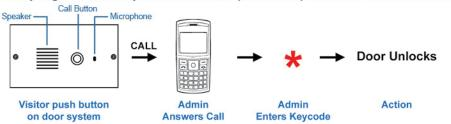


GSM-DE3100

GSM Door / Gate Intercom Entry System for Single Unit

For visitors using the system to enter the door – Unlimited Visitor

Can program max. 3 phone numbers (3 Admins) to talk to visitor. See details for ITEM 3 or manual.



To momentarily release the lock:

Press * (star)

To hold door unlocked: Ex) For moving company

Press # (pound)

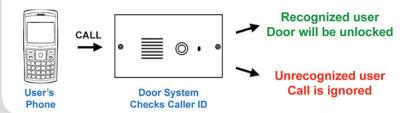
to move things inside

To lock door after hold: Press 1 (one)

Ex) After moving company is done

Must use one of the Admins to upgrade to a Power Admin (11, 12, or 13) -- see ITEM 3.

Users calling into the system recognized by Caller ID – Max 100 Users



The Admin can program user's phone number to the system and after it recognizes the caller ID, the door will be unlocked.

SMS Text from Admin's Phone to send command to the system – 3 (Three) Admin

Can only Text and Dial in to program the system.

To momentarily release the lock: Press *****33 *****5678#

*34 *5678#

*****35 *****5678#

To hold door unlocked:

Ex) For moving company to move things inside

To lock door after hold:

Press

Press

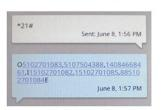
Ex) After moving company is done

(1 Power Admin + 2 Admins)


KEYCODE **Door Unlocks *33*5678**# **Dial System Door Recognizes Admin Code** Action

Power Admin's Phone to receive SMS Confirmation – 1 (One) Power Admin

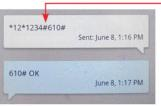
Can Call and Dial in or Send SMS to program the system & also Receive Confirmation from the system.



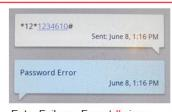
ITEM 9: List all Numbers Stored in the System: O = admin / I = user / E = end



ITEM 10: Check Lock (Relay) Status Relay = on-unlocked / off-locked



Entry OK Confirmed



Entry Failure - Forgot # sign

ITEM 18: Change Unlock System Code. Change from factory default * to 0.